Community Survey, 2019 Triangle Region



Objective of the Survey

- Obtain a benchmark overview of
 - Public awareness of transit service
 - Public awareness of planned improvements
 - Public perceptions of the importance of transit improvements



Introduction

- Sample:
 - The sample on which this report is based is a random sample of 1,202 adults in the three county area.
 - The sample is stratified by county. This means that it includes three separate samples, 500 responses from Wake County, 400 from Durham County, and 302 from Orange County.
 - The results are weighted to reflect the different adult (eighteen and older) populations of the three counties for county, age, and sex.



Six Topics Today

- 1. Current transit use
- 2. Awareness of transit services
- 3. Public Transportation Market Profile
- 4. Awareness of transit improvement plans
- 5. Perceptions of Public Transit and of Benefits of Improvement
- 6. Attitudes Toward Tax Funding of Public Transportation Improvements

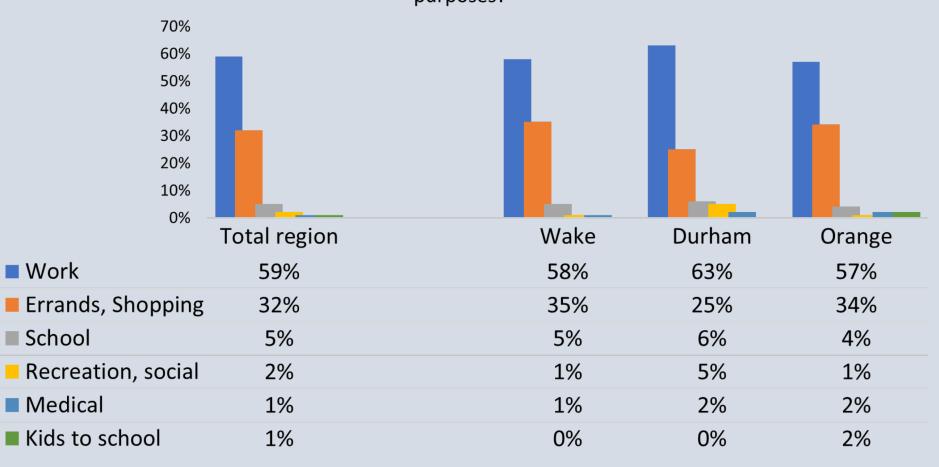


1. Current Transit Use



Usual Purpose of Most Frequent Local Trip

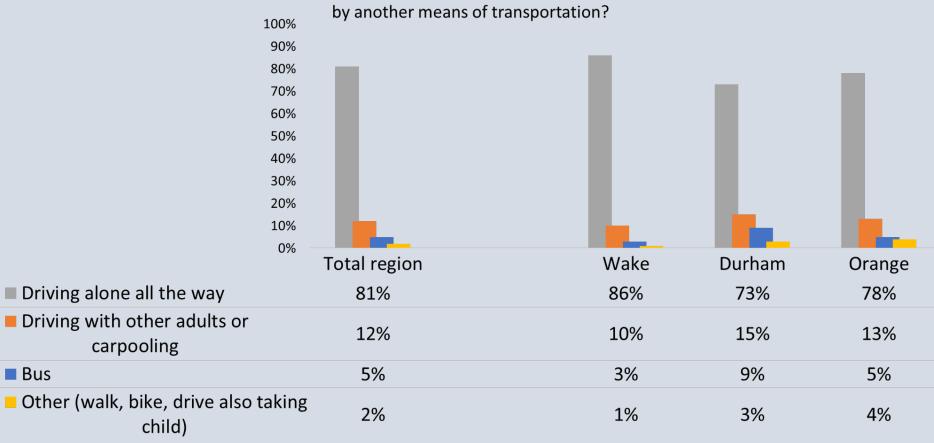
Q3. I'd like you to think for a moment about the local trip you make most often during a typical week. Is that to go to work, go to school, do errands or other purposes?





Current Mode Used for Most Frequent Local Trip

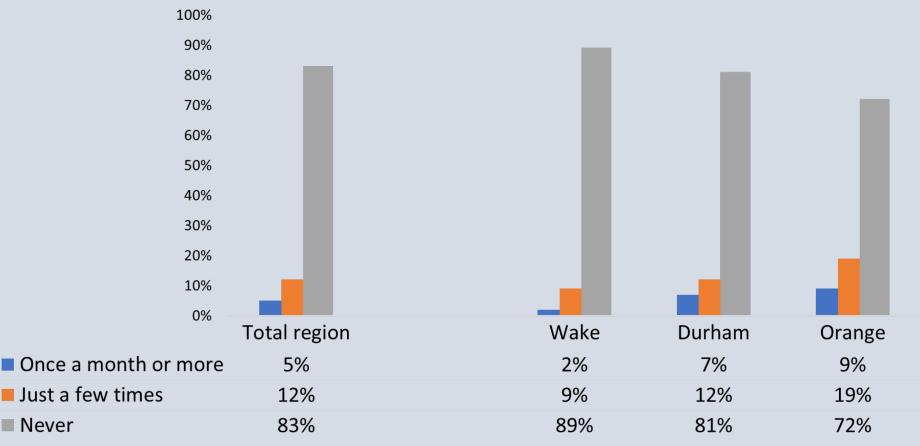
Q4 How have you most often made that trip in the past twelve months? By driving by yourself all the way, by driving with other adults, by using public transit all or part of the way, walking all the way, or





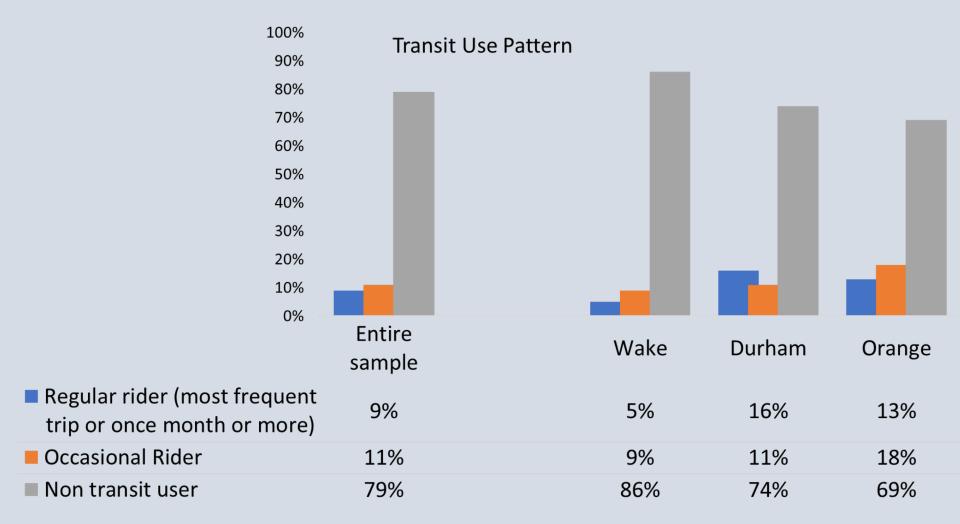
Use of Public Transportation by Those (95%) Who Do Not Use Public Transportation for Their Most Frequent Trip

Q5 In the past year have you used the buses of one of the several transit systems in the Triangle region, once a month or more, just a few times or never? (Includes only those who do *not* use transit for most local trips)





Overall level of Transit Use

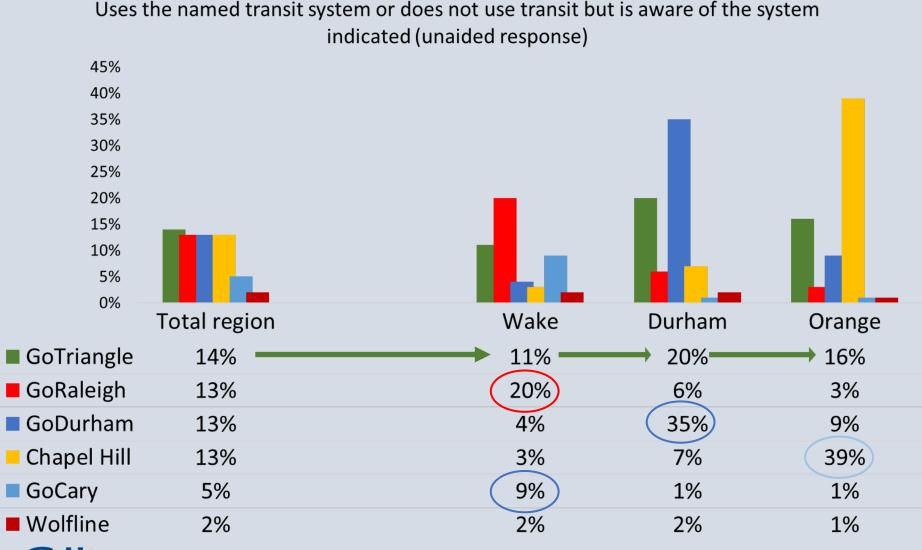




2. Awareness of Local Transit Systems



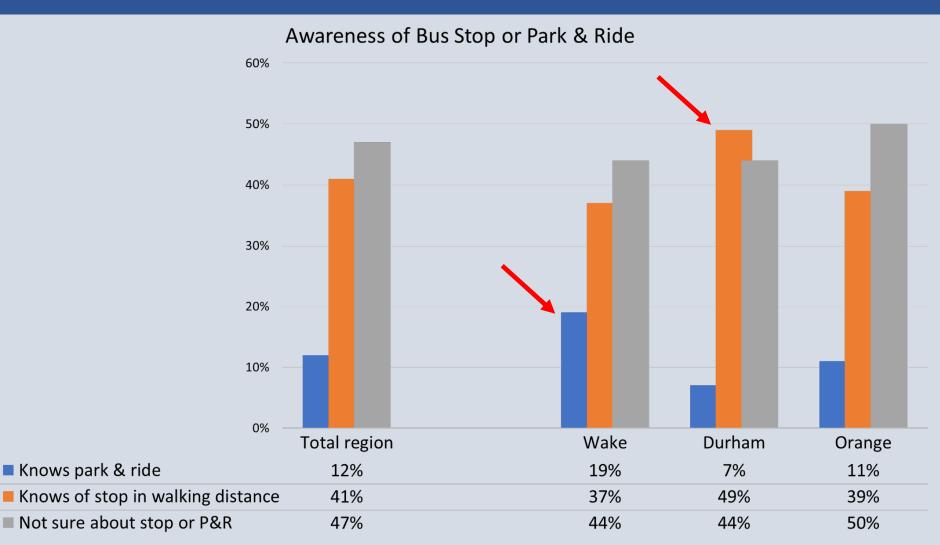
Awareness: Unaided Recall of the Names of Local Transit Systems [Current customers plus others who are aware of the systems]



rch

Triangle Region Community Survey

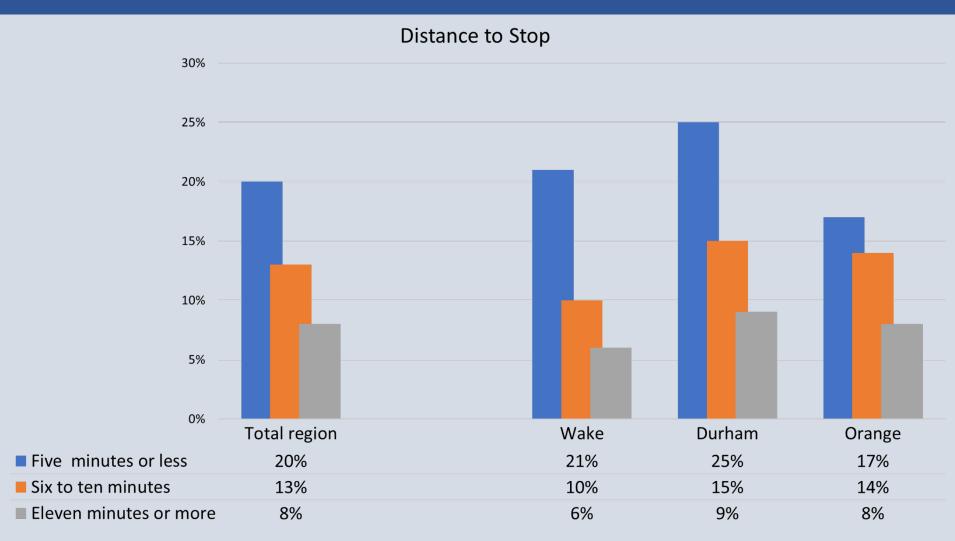
Awareness: Knowing about Bus Stops [Non-transit users only]





Distance to Bus Stop

(Chart includes only those aware of a stop in walking distance)

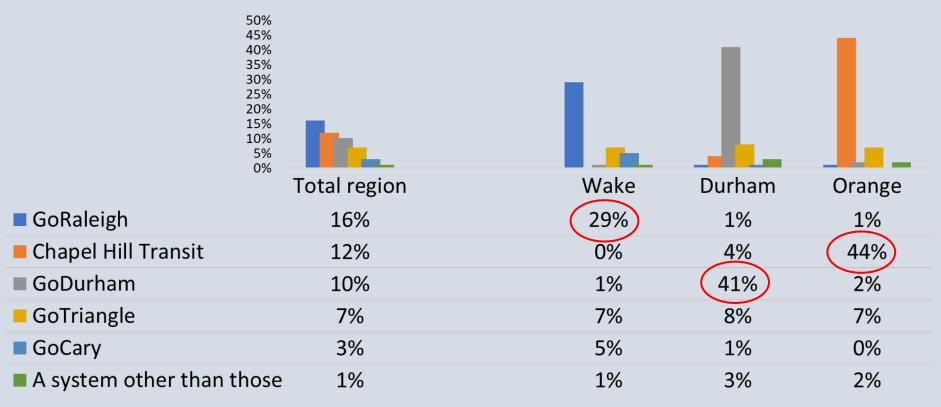




Awareness of Bus system(s) Serving Nearest Bus Stop

[Non-transit users only; Aided awareness]

Q9 Which bus system or systems provide service at that bus stop, GoRaleigh, GoDurham, GoTriangle, GoCary or Chapel Hill Transit? (Non-transit users only)





3. Public Transportation Market Profile

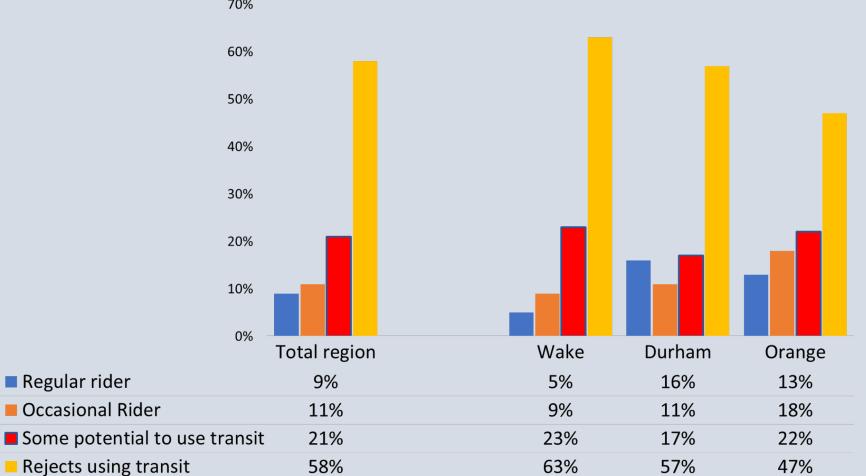


Reminder of the Market Index

- "Regular riders" include those who say they use public transportation for their most frequent local trip or who say they use public transportation at least once a month.
- Occasional riders are those who say they used public transportation in the past year, but less often than once a month.
- Those with some potential to use transit said that they would be very likely to use transit service once a month or more if service were "...within walking distance of home, ran every 15 minutes, and within a block or two before they needed to go."
 - In addition, however, this segment had to reject at least two of the three statements that
 - (Q16C) "It just takes too long to get places using public transportation,"
 - (Q16D) "I would not feel safe using the local public buses," and/or
 - (Q16E) "I just won't use the bus because I have a car."
 - Those passing that test were labeled as having "some potential to use transit."



Market Overview



Use of and interest in using public transportation $^{70\%}$

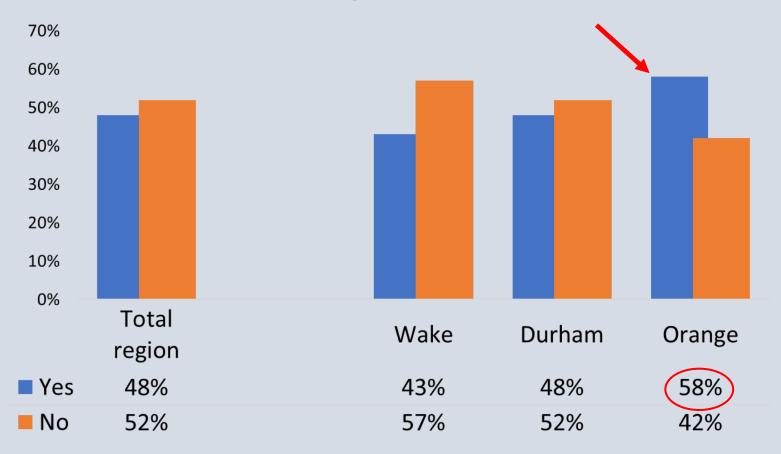


4. Awareness of Transit Improvement Plans



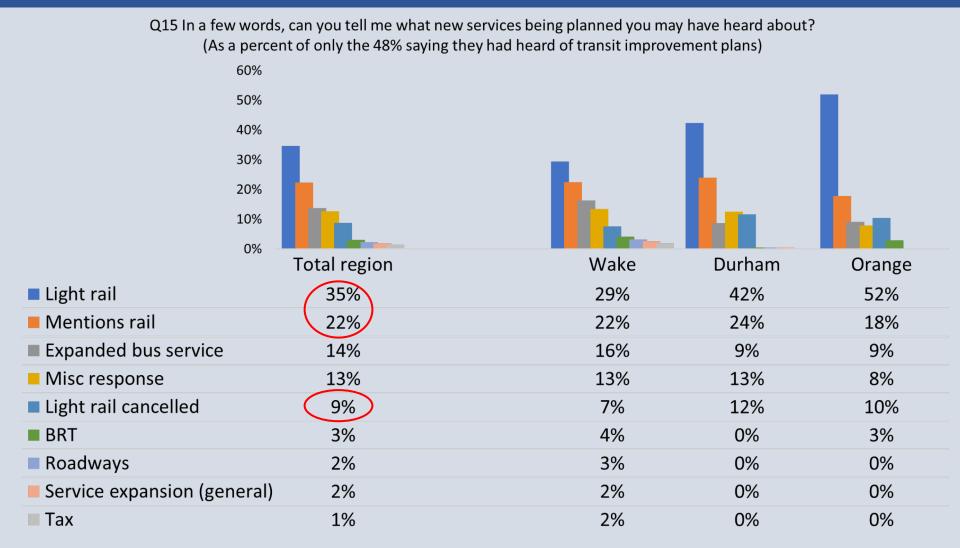
Awareness of Transit Improvement Plans

Q14 Have you heard or read about any plans to improve public transit services in the Triangle Region which consists of Wake, Durham, and Orange counties?





Respondents' Descriptions of What They Know of Plans





5. Perceptions of Public Transit and of Benefits of Improvement

Community Benefit to the region
Personal benefit



Attitudes Toward Public Transportation

Attitudes toward public transportation in the Triangle Region Percent who agree with the statements







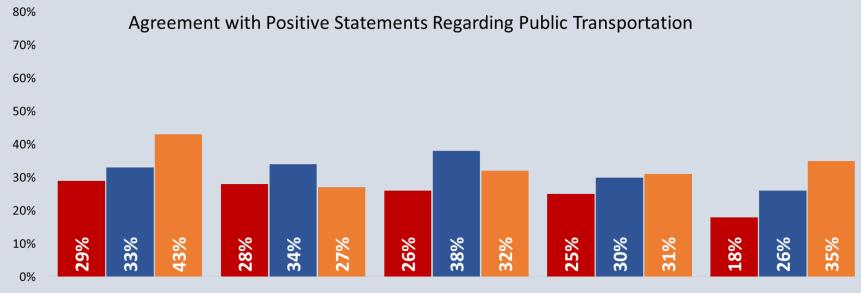
Statements

public

negative toward

transportation

Positive Statements

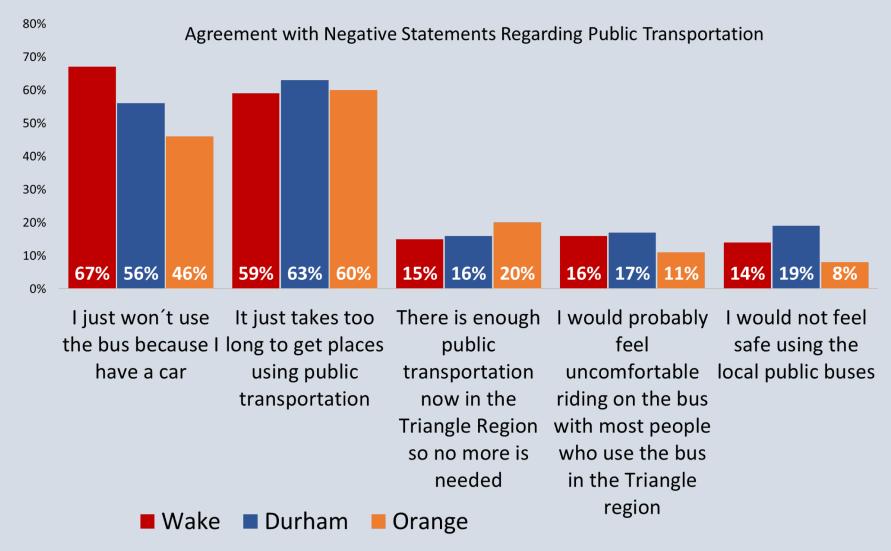


You can count on You can count on public public transportation to transportation to get you to your get you where destination on you need to go time anywhere in the Triangle region You can get to The buses run most or all of frequently your usual enough that if destinations in you miss one, the Triangle another one region on public comes along soon transportation I have a car but would prefer to use the bus

■ Wake ■ Durham ■ Orange

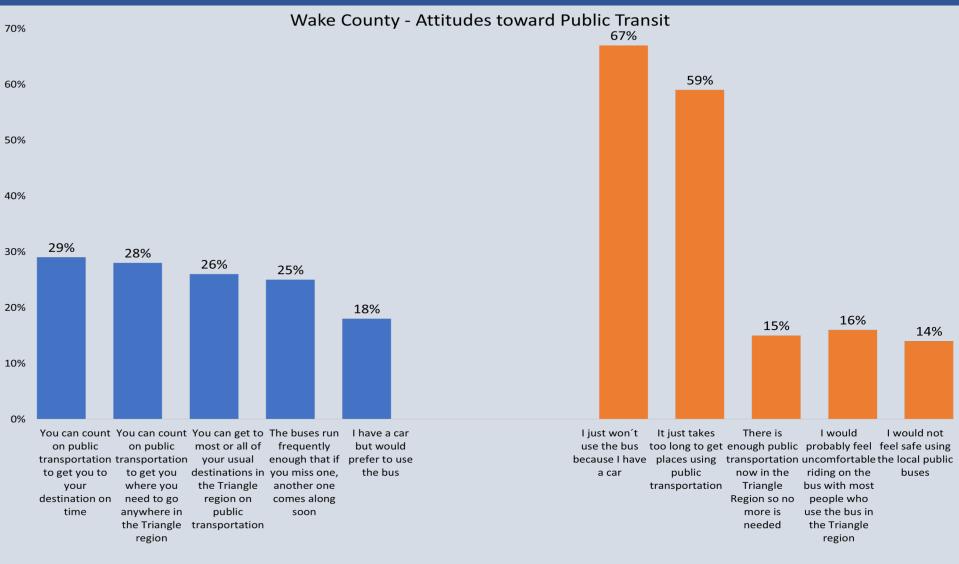


Agreement with Negative Statements about Public Transportation



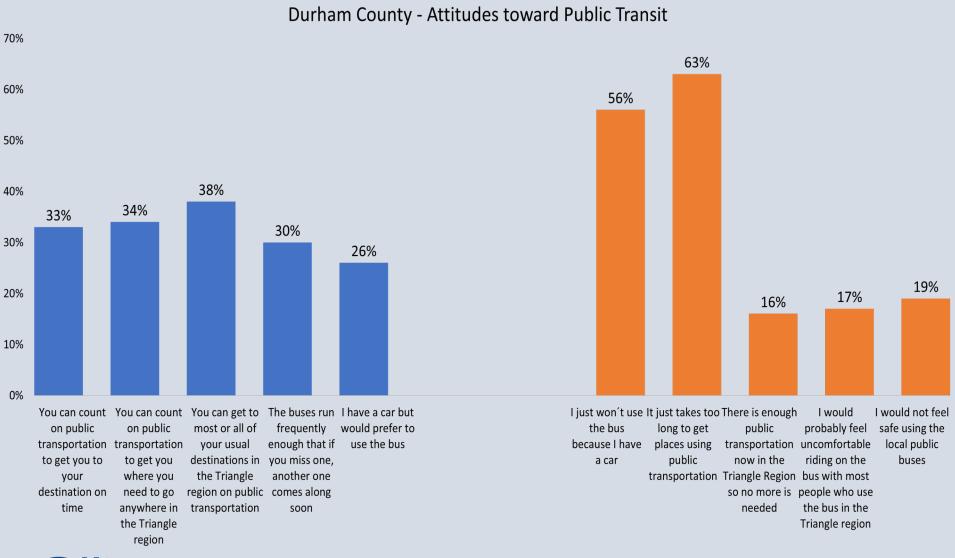


Wake County – Attitudes Toward Public Transit



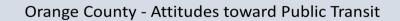


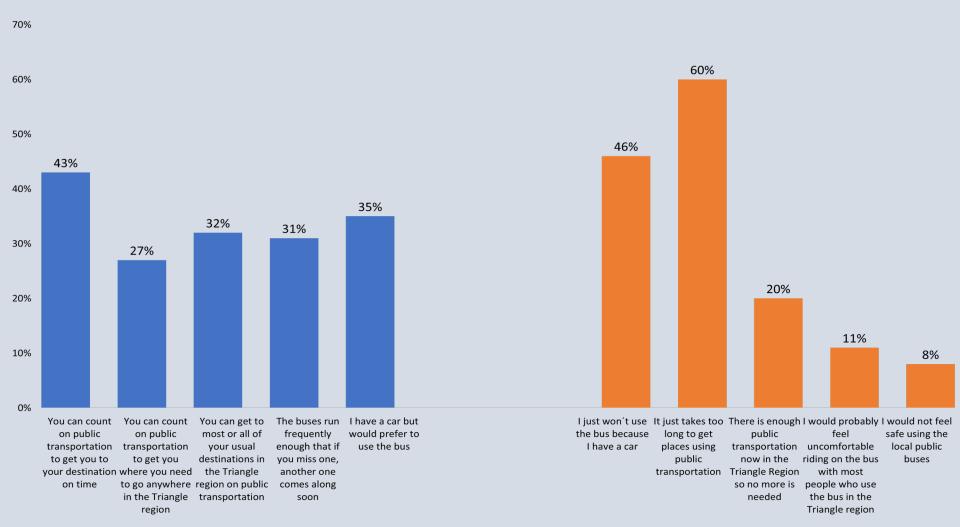
Durham County – Attitudes Toward Public Transit



CJ

Orange County – Attitudes Toward Public Transit







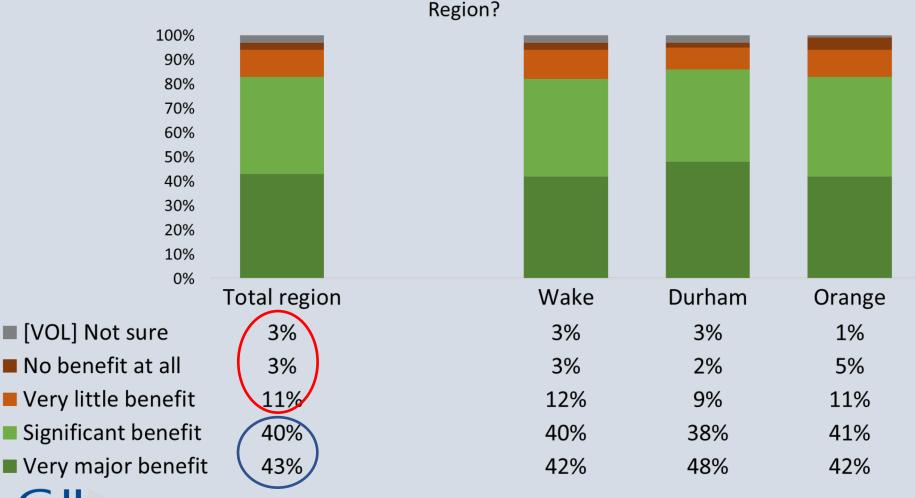
Information about Major Transit Improvements

- The next questions I will ask you involve major changes being made in public transportation services in the Triangle region.
- (1) One change is bus service running more often, to more places, for more hours a day and more days a week.
- (2) A second change is a new type of service called "Bus Rapid Transit" in which buses run fast in their own lanes separate from traffic. They stop at special sheltered stations rather than usual bus stops. Currently, Bus Rapid Transit is being planned in Raleigh and Chapel Hill.
- (3) The third change is to provide peak hour commuter trains that would run between Garner and Durham through Cary, Raleigh, and Research Triangle Park



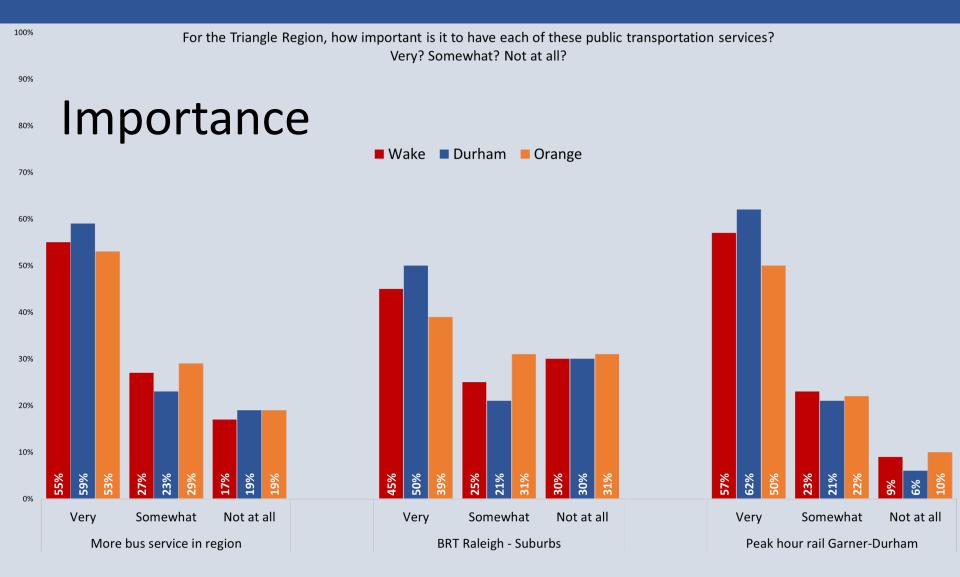
Transit Improvements and Community Benefit

Q20 Regardless of whether you personally might use any of these services, how much, if at all, do you think that on the whole, they would benefit the Triangle



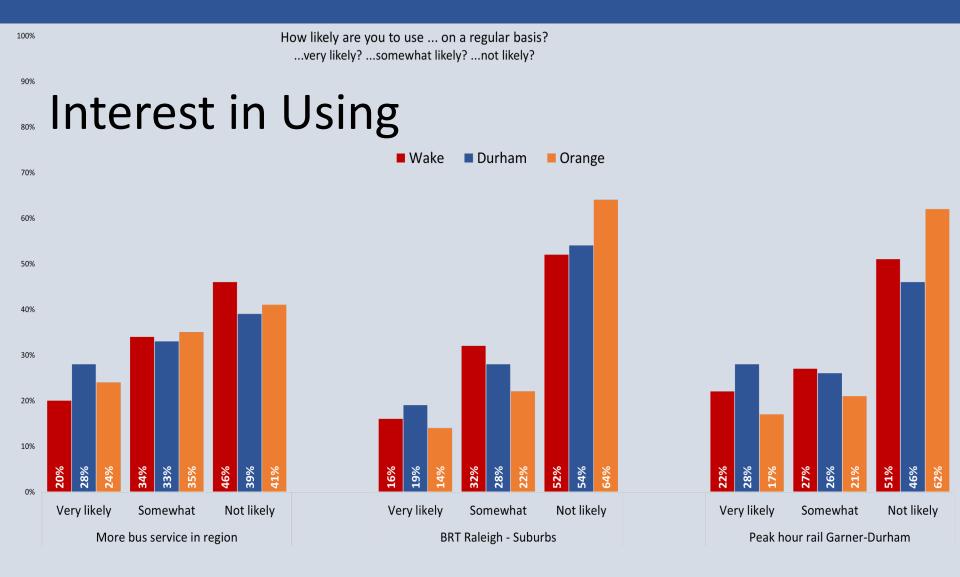
Triangle Region Community Survey

Importance of Transit Expansion to Triangle Region



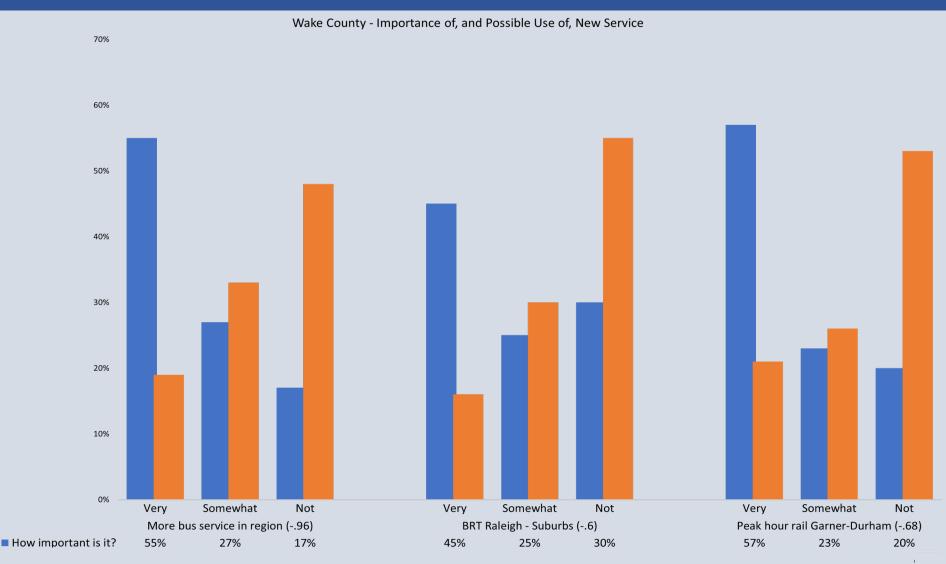


Likely Personal Use of Expanded Transit



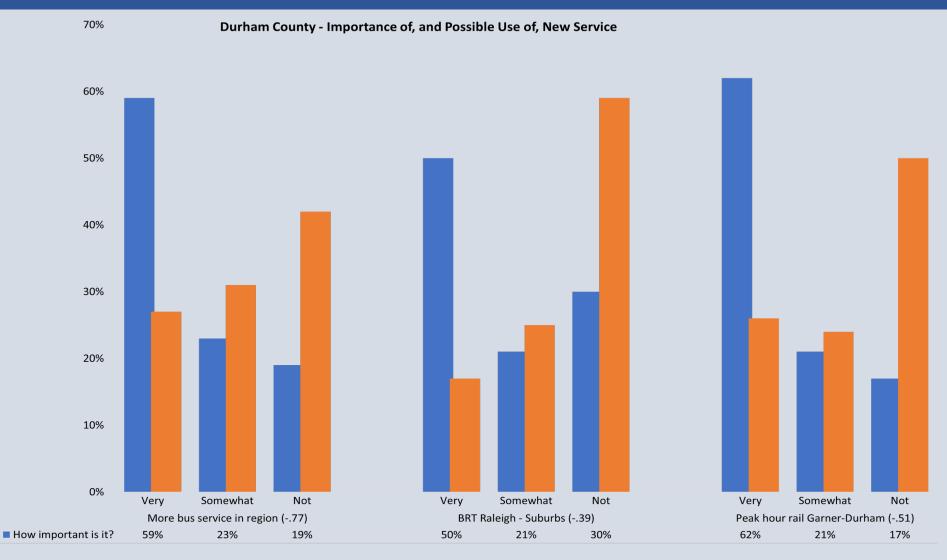


Wake County: Importance of and Likely Use of, Expanded Transit



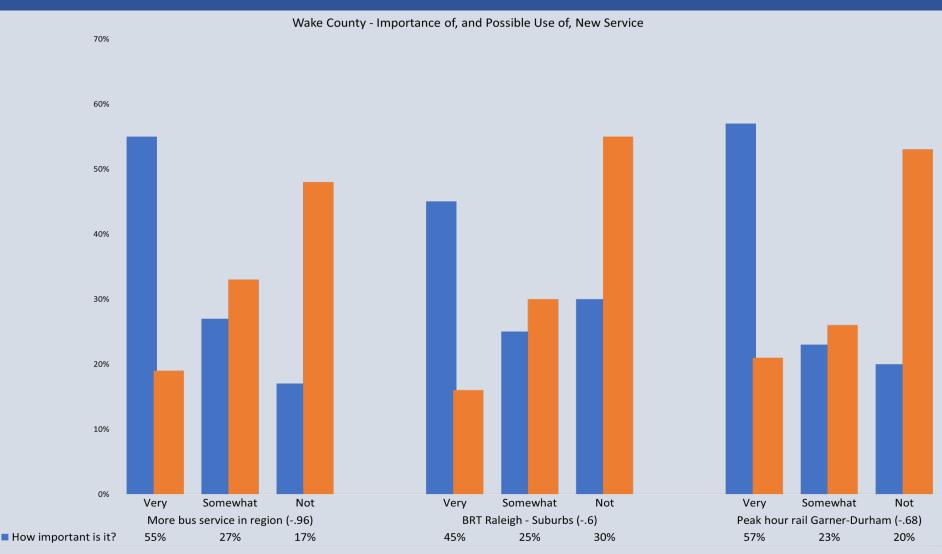


Durham County: Importance of and Likely Use of, Expanded Transit





Orange County: Importance of and Likely Use of, Expanded Transit



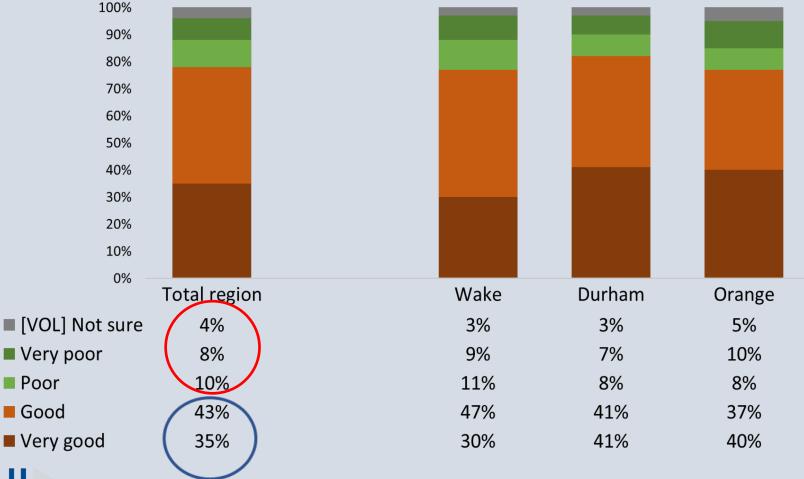


6. Attitudes Toward Tax Funding of Public Transportation Improvements



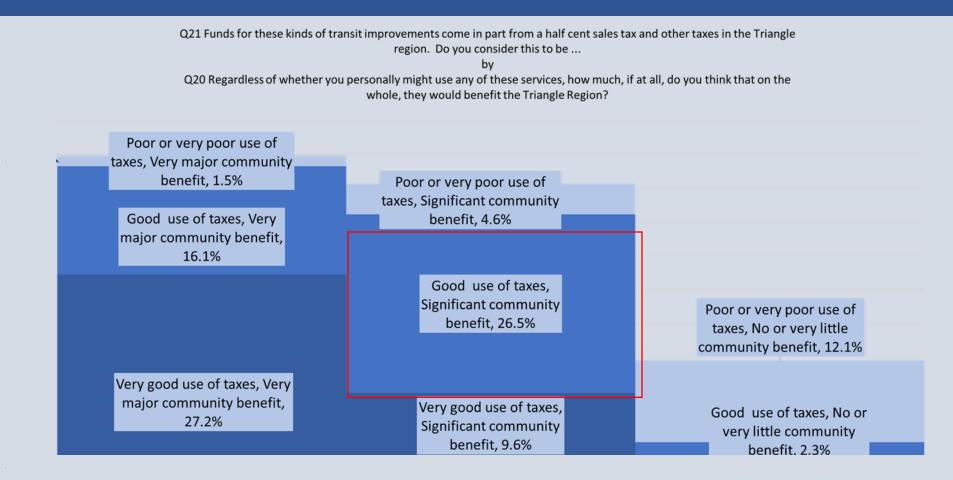
Use of Tax Dollars to Fund Transit Improvements

Q21 Funds for these kinds of transit improvements come in part from a half cent sales tax and other taxes in the Triangle Region. Do you consider this to be a very good use of tax dollars, a good use of tax dollars, a poor use of tax dollars or a very poor use of tax dollars?



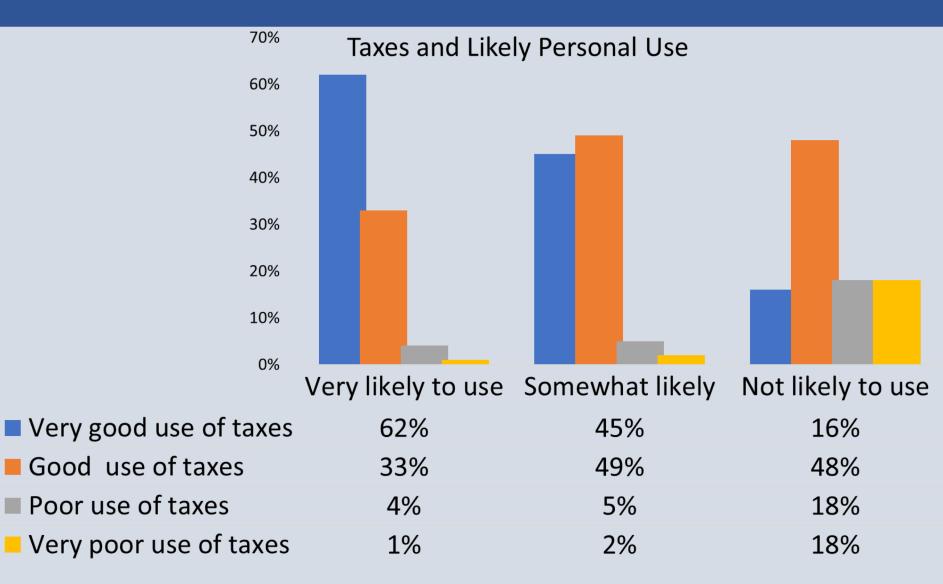
Triangle Region Community Survey

The Dividing Line between Positive and Less Positive View of Taxes for Transit Improvement is between "Very major" and only "Significant" Benefit, not between Some Benefit and No Benefit





Taxes and Personal Interest in service





Bottom Line

- 9% regular use of transit plus 11% occasional use
 - A base to build on
- Moderate awareness of service among non-users
 - Good awareness base to build on, but needs augmentation
- Attitudes toward relying on use of transit are not positive enough and will require aggressive marketing of new service to build market share
- Considerable awareness of plans for public transportation improvement
 - But still very focused on rail
 - Public awareness needs to be refocused on current programs and away from rail
 - · Public education/Marketing will be important
- There is a strong belief in the community benefit of transit expansion
 - And substantial support for use of tax dollars for the purpose
 - The division on the matter of taxes that does exist currently takes the form of strong support v modest support, not between support and opposition
 - However, modest support can become opposition if doubt develops
- Support for the use of tax dollars is related to perception of community benefit, not to likely personal use



Community Survey, 2019 Triangle Region

